

NANO BROWS ONLINE CERTIFICATE

SKILLS TRAINING TO LAUNCH YOUR CAREER

WWW.NIB.EDU.AU



NANO BROWS

Nano Brows | Brow Mapping | Face, Eye and Brow Shapes | Sanitation & Hygiene | Record Keeping | Skin Anatomy | Fitzpatrick Levels and More

Master Nano Brows and Offer Semi-permanent Brows to Your Clients!

If you are looking to be successful in the Nano Brows industry, you need to have high end professional skills to attract clients and keep them coming back for your services.

Our Nano Brows Online Certificate Course covers everything you need to run a successful Nano Brows business including Nano Brows Techniques, Brow Mapping, Face Shapes Identification and more.

This course comes with the accredited unit HLTINF005 - Maintain Infection Prevention for Skin Penetration Treatments. This unit is a regulatory requirement in most Australian health departments for offering skin penetration services.

You will complete this unit before you start on the tattoo training, so you have a complete understanding of the sanitation and hygiene regulations you need to adhere to when performing skin penetration procedures.

You learn everything online with the help of our instructors, and you get all of the products and equipment you need to succeed.

Plus, we cover the setup and growth of your business!

The Best Online System Available

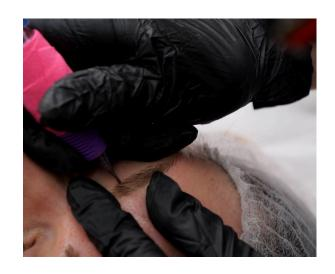
Our Mobile App and Video Feedback make online learning with us more effective than any other school!

Hands On Trainers - 7 Days / Week!

You have access to our trainers 7 days a week to keep you moving through your course!

Products & Equipment Included

You get everything you need to do your course and continue providing services once complete!




Who is This For?

This course is suitable for anyone who wishes to get into the Eyeliner Tattoo Industry, whether working in a salon, starting a home business or even your own salon. Our students range from school leavers to more mature career changers & everyone in between!

Key Information:

- 4 weeks to Complete
- Lifetime Access, No Time Limits
- Certificate of Completion
- Access to Trainers 7 Days / Week
- Payment Options from \$25.00 / Week

COURSE OVERVIEW



Our Nano Brows Certificate course is designed to take you from no skills to being a high end Nano Brows Technician in as little as 4 weeks.

You'll gain in-depth knowledge and practical skills that will enable you to work in the industry or start your own business.

Nothing is missed in this course. You will start with the fundamentals of health and safety, then progress through the basic skills to performing a Nano Brows procedure.

Everything is delivered online, so you have the flexibility you need to complete the course in your own time around your other commitments

Some of the skills you will learn include Nano Brows / Brow Mapping / Face, Eye and Brow Shapes / Sanitation & Hygiene / Record Keeping / Skin Anatomy / Fitzpatrick Levels.

There is a breakdown below covering all topics covered in the course.

Career Pathways

Work From Home: More and more people are looking for the flexibility and freedom of working from home. Setting up and running your own home salon can be the perfect way to earn a great income while working your own hours.

Work in a Salon: The beauty industry is always busy and like a lot of industries at the moment, Beauty Salons just can't get enough good staff who can deliver great services. With the right skills, you can fill the gap and earn a great living doing what you love.

Start a Salon: If you're up for an adventure, then starting your own stand alone Beauty Salon may be for you. There are more upfront costs and commitments, but the rewards can be enormous. Your first step is gaining the right skills!

Rent a Room: A popular option that gives you the presence of a salon, without the setup cost. Many salons have spare space and will rent out that space and chair to skilled beauty professionals to do their thing! You can be up and going in no time.

CONTENTS

Course Modules and Skills

Course Modules

Module 1: Introduction

Module 2: Safety and Hygiene

Module 3: Anatomy

Module 4: Skin Undertones

Module 5: Contra Indications

Module 6: Client Record Keeping

Module 7: Treatment Instructions

Module 8: Products and Equipment

Module 9: Face, Eye and Brow Shapes

Module 10: Work Area Setup

Module 11: Nano Brow Exercises

Module 12: Nano Brow Service on Live Model

Module 13: Perfecting Nano Brows

Module 14: Cosmetic Tattoo Protocol

HLTINF005 - Maintain Infection Prevention for Skin Penetration Treatments

Chapter 1: Regulations and Guidelines

Chapter 2: Monitor Hygiene of Premises

Chapter 3: Skin Penetration Treatments

Chapter 4: Sterilise

Chapter 5: Maintain Infection Control

Business Builder Course

We also have our business builder course that guides you through the process of setting up the right way if you are looking to set up a business or work from home.

This Course Covers:

- Business Setup
- Online Setup
- Traditional / Offline Marketing
- Online Marketing

Ask us for more information about this

Skills You Will Attain:

Nano Brows Techniques:

Nano brows are performed with a machine and create hyper-realistic looking hair strokes.

You can create soft or bold lines depending on your clients needs.

This method creates more natural looking brows than microblading and is a much more comfortable procedure causing less trauma to the skin. Nano brows will normally last a little longer between maintenance treatments than microblading.

These brows are suitable for anyone wanting to enhance their brows, even if they have minimal hair. This technique looks great on its own or can be further enhanced with a very soft powder brow underneath.

Brow Mapping:

Brow mapping ensures better symmetry for the brows. With the help of a caliper, you'll be able to mark the center of the brows, measure the brow length, find the arch and more. Additionally, you'll use a string to connect these marks, creating a precise guide for the Nano Brow procedure.

Face Shapes Identification:

Understanding face, brow, and eye shapes enables you to create a brow shape that complements each individual. From oval to rectangular face shapes, upturned to hooded eyes, and straight to rounded brows, you'll learn to identify them all. You'll also learn the ideal brow placement to ensure they do not look too close together or too far apart.

PRODUCT KIT

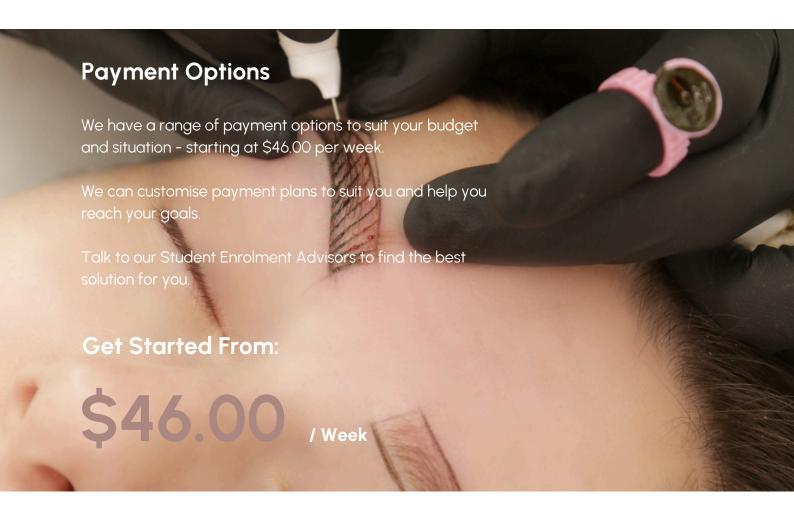
All the Products and Equipment You Need

Our Nano Brows Product Kits are the most comprehensive student kits in the industry. They cover everything you need to learn all services and there is enough product included so that you can continue to provide services once you've finished the course. All products and equipment are professional, industry standard.

The Nano Brows Kit Includes:

- 1 x Tattoo Machine
- 1 x Needles (Box of 20) 1RL (4 Gauge)
- 1 x Grip Tape
- 1x Pack Pen Machine Bags
- 1 x 3D Eye and Brow Practice Skin
- 2 x Practice mats Brow Outlines
- 1 x Ruler (calliper) with metal tail
- 1 x Brow Mapping Thread
- 1 x Dark Brown Pencil
- 1 x White Pencil
- 2 x Pencil Sharpening Razors
- 1x Pack of Brow Razors
- 1 x Pack Pointy Cotton Buds
- 1 x Pack cotton rounds
- 1 x Pack Disposable mascara brush (50)
- 1 x Pack of caterpillar caps (10 pack)
- 1 x Pack Alcohol Wipes (100 pack)
- 1 x Pack micro sticks (100 pack)
- 1 x Pack pigment cups (100 pack)
- 1 x Pigment cup holder
- 1 x Pack disposable aprons (10 pack)
- 1 x Pack Nitrile Gloves medium
- 1 x Pack Face Masks (50)
- 10 x Aftercare
- 1 x Sharps Container
- 1 x Colour wheel
- Perma Blend
- Brow colours 3 colours and modifier

PRICING PAYMENT PLANS



OUR GUARANTEE

If you have any doubts at all about whether this course will work for you, we have a 30 Day, No Questions Asked, Money Back Guarantee. That means you can try the course risk-free, and if it's not what you're looking for, just let us know within 30 days and receive a full refund.



WHO IS THIS FOR?

You May Be Asking These Questions...

Can I Start A Business?

This course is best suited for someone looking to start a business in Nano Brows, whether at home or in another setting, providing services to their own clients.

At the end of the course, you will have professional Nano Brows skills that you can earn a living from by providing services in Nano Brows.

If you are purchasing our product kit, you will have all of the products and equipment you need to perform services on your own - all of our products are professional grade salon products and brands.

We have been delivering skills courses in beauty and hair for 15 years now, and by far the most popular option for our students is to start their own business.

Many work from home around their other commitments and some start stand alone salons. We even have students who work in the industry doing mobile services. It's entirely up to you and what suits your lifestyle.

From our experience with thousands of students, starting a business gives you the most freedom and flexibility, while maximizing your income.

Can I Get A Job?

As there is no licensing or formal education requirements in most states*, you can get a job working in a salon with our certificate.

But, like any job, it's going to depend on your skill level and whether a particular salon/ business owner decides you are a fit for their team. We cannot guarantee a job after completing our courses.

Salons differ and there are many that only hire people with accredited qualifications or apprenticeships.

And some will only let you do an apprenticeship with them as apprentices are on much lower wages, plus there is government funding for the salon.

So if you are looking to work at a particular place, then ask them first if our certificate will be enough or discuss it further with our Student Enrolment Advisers.

QUALIFICATIONS

The Certificate You Receive

Certificate of Completion

On successful completion of our Nano Brows Certificate Course, you will receive a certificate of completion. This is all you need to demonstrate your skills, work in the industry, get insurance or start a business. You do not need an accredited training program or apprenticeship in Australia.

HOWEVER for any skin penetration treatments you do require the accredited unit HLTINF005 - Maintain Infection Prevention for Skin Penetration Treatments in most areas of Australia now, and those areas that do not presently require it will do so in the very near future. We INCLUDE this unit in the course and you must complete it before you start charging for tattooing services on your clients.

Licensing & Regulatory Information

The Hair & Beauty Industry in Australia was deregulated in 1986. As there are no licensing requirements, it is no longer a legal requirement to undertake an accredited course to be able to work in the beauty industry or own/run a salon. This is also the case in many other countries, and many more countries currently in the process of deregulation.

As it says on the Australian Governments Training Website:

No occupational licensing, certification or specific legislative requirements apply to this qualification at the time of publication.

See Here: https://training.gov.au/training/details/SHB30416

SKIN PENETRATION SERVICE:

When setting up a salon for any beauty services especially skin penetration treatments, many councils will have some rules around how that salon is set up. With "Skin Penetration" services, which Nano Brows is, there are often further requirements for example having a hands free tap in the room.

Your local council will have these rules on their website and the information provided in the HLTINF005 - Maintain Infection Prevention for Skin Penetration Treatments unit included in this course will also teach you how to find that information. However, as this is a constantly changing regulation, please contact your local council Health Department directly to get further clarification on what they require.

HOW IT WORKS

We Hold Your Hand The Entire Way!

We've been training students online in hair & beauty for over 15 years. In that time, we have perfected our online platform, content, our feedback and guidance processes to enable our students to become highly proficient in professional hair & beauty skills.

Guidance from Nano Brows Professionals

Our Professional Nano Brows Instructors use our unique technology to provide the guidance and tuition that you need to learn everything you need to know and hone your practical skills.

Our mobile app makes it easy for you to capture your work the right way every time. Plus, our video feedback system ensures it feels like our instructors are right there with you at every stage.

With our 4-step process outlined below, you will learn skills systematically, allowing you to perfect each one under the careful guidance of your instructor. Each stage builds on the previous one, equipping you with the skills to create a successful career.

Theory

You will learn all of the theory you need through our online learning platform via video content and online manuals. You will also participate in the online quizzes and have a final exam at the end of the course.

Guidance

We give you feedback and guidance on your work. Yes, we assess the work on each of your models and give you constant feedback on each of your skills at each step to keep you on track. Our courses are highly interactive.

Practice

You will practice your skills step by step, starting with the foundations and moving onto the full services. We guide you through each stage, showing you exactly what to do and how to use the products for every service.

Perfection

You'll practice every service you're learning until you've perfected it. And once again, we'll be with you every step of the way. If you follow our instructions and take on the feedback and guidance you will master the skills we are teaching you.